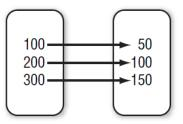
## Domain and Range

Name:

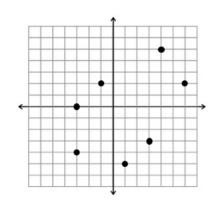
Period:

**Directions:** State the domain and range for each number relationship.

1.



2.



3.

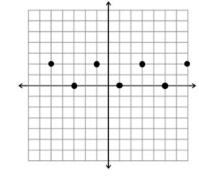
Daily CD Sales	
Day	CDs Sold
Mon	287
Tue	395
Wed	128
Thu	326
Fri	649

4. (8, -2), (4, 3), (-6, 0), (0, -6), (-3, 1), (2, 9)

5.

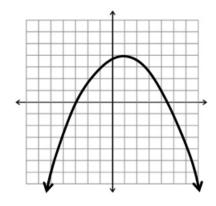
Basketball Scoring Record		
Game	Points Scored	
1	37	
2	44	
3	38	
4	59	

6.

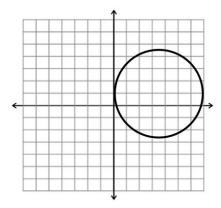


**Directions:** For each graph, state the domain and range in set notation and interval notation.

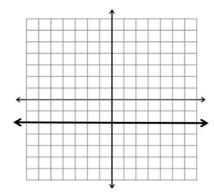
7.



8.



9.



10.

